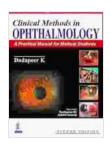
Practical Manual for Medical Students: The Ultimate Guide to Clinical Proficiency and Patient Care

The medical field is constantly evolving, demanding healthcare professionals to possess not only theoretical knowledge but also a high level of practical skills. A practical manual for medical students serves as an essential tool in bridging the gap between classroom learning and real-world patient care. This comprehensive guide explores the importance, benefits, and key features of practical manuals, empowering medical students to excel in clinical settings and provide exceptional patient care.



Clinical Methods In Ophthalmology: A Practical Manual For Medical Students by Edward Gaily

★★★★ 4.5 out of 5
Language : English
File size : 30748 KB
Screen Reader: Supported
Print length : 230 pages



Importance of Practical Manuals in Medical Education

Practical manuals complement theoretical learning by providing medical students with step-by-step instructions, illustrations, and case studies that simulate clinical scenarios. They facilitate:

 Development of Clinical Skills: Manuals guide students through essential procedures, techniques, and maneuvers, allowing them to practice and master skills such as history taking, physical examination, and procedural interventions.

- Enhancement of Patient Care: By practicing clinical skills in a structured and guided environment, students gain confidence and competence, enabling them to provide safe and effective patient care.
- Preparation for Clinical Rotations and Exams: Practical manuals align with clinical curricula and prepare students for practical exams such as OSCEs (Objective Structured Clinical Examinations).

Benefits of Using Practical Manuals

Medical students who utilize practical manuals experience numerous advantages:

- Improved Retention and Recall: Manuals provide a tangible reference for students, facilitating effective memorization and recall of clinical information.
- Enhanced Confidence in Clinical Settings: Hands-on practice and guided instruction foster confidence and reduce anxiety when students encounter real-life clinical situations.
- Optimized Patient Management: By mastering clinical skills through practical manuals, students become more efficient and organized in managing patients, leading to better outcomes.

Key Features of a Comprehensive Practical Manual

Effective practical manuals for medical students should include:


- Clear and Concise Instructions: Step-by-step guidance with clear language and illustrations to facilitate understanding and execution of clinical skills.
- Variety of Clinical Scenarios: Coverage of common and complex patient presentations to prepare students for a wide range of clinical encounters.
- Evidence-Based Practices: Integration of up-to-date medical evidence and best practices to ensure clinically relevant and effective interventions.
- Case Studies and Discussion Points: Real-life case studies and discussion questions to encourage critical thinking and application of clinical skills.
- Assessment Tools: Self-assessment checklists, practice questions, and mock OSCE scenarios to enable students to monitor their progress and identify areas for improvement.
- Supplementary Resources: Access to online videos, interactive simulations, and additional materials to enhance learning and engagement.

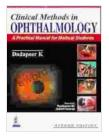
Practical manuals are indispensable resources for medical students seeking to excel in clinical settings and provide exceptional patient care. By embracing the benefits and incorporating the key features of practical manuals, medical students can enhance their clinical skills, boost their confidence, and ultimately contribute to improved patient outcomes. As medical education continues to emphasize practical competence, practical manuals will remain a cornerstone of medical curricula, empowering future

healthcare professionals to navigate the complexities of clinical practice with proficiency and compassion.

Call to Action

Invest in a comprehensive practical manual today to unlock the full potential of your medical education journey. Embrace the opportunity to refine your clinical skills, prepare for clinical rotations and exams, and ultimately provide the highest quality of patient care.






Clinical Methods In Ophthalmology: A Practical Manual For Medical Students by Edward Gaily


★★★★★ 4.5 out of 5
Language: English
File size: 30748 KB
Screen Reader: Supported
Print length: 230 pages





Practical Manual for Medical Students: The Ultimate Guide to Clinical Proficiency and Patient Care

The medical field is constantly evolving, demanding healthcare professionals to possess not only theoretical knowledge but also a high...



Fully Updated and Revised: A Comprehensive Guide to the Newest and Most Exciting Changes in the Field

Welcome to our comprehensive guide to the latest updates and revisions across various fields. In today's rapidly evolving world, it's essential to stay...