Teach Your Brilliant Family Dog to Catch, Fetch, Retrieve, Find, and Bring Things Like a Pro

Your beloved dog is a bundle of joy, your loyal companion, and an eager partner in your adventures. Enhancing their abilities through training not only fosters a stronger bond between you and your furry friend but also unlocks their potential and brings out their natural instincts. In this comprehensive guide, we will delve into the world of canine training, providing you with step-by-step instructions and expert tips on how to teach your brilliant family dog to catch, fetch, retrieve, find, and bring things with ease and precision.



Fetch It!: Teach your Brilliant Family Dog to catch, fetch, retrieve, find, and bring things back!

by Beverley Courtney

★★★★★ 4.3 out of 5
Language : English
File size : 3673 KB
Text-to-Speech : Enabled
Screen Reader : Supported
Enhanced typesetting: Enabled
Print length : 104 pages
Lending : Enabled




1. The Art of Catching: Laying the Foundation



Catching is a fundamental skill that sets the stage for a range of other commands. It requires focus, coordination, and a touch of agility. To introduce your dog to catching, start with a soft, small object like a beanbag or a rolled-up sock. Hold the object in your hand and slowly move it towards your dog's nose. Encourage them to sniff and paw at it, building their curiosity and excitement.

Once your dog shows interest, gently toss the object a short distance in front of them. Use cheerful praise and small treats to reward them for even the slightest attempt to catch it. Gradually increase the distance and height of your tosses as your dog gains confidence.

2. Fetching with Precision: A Game of Chase and Retrieve



Fetching is a classic canine favorite, combining the thrill of the chase with the satisfaction of retrieving the prize. To teach your dog to fetch, start by using a toy they love, such as a ball or a stuffed animal. Show them the toy and toss it a short distance away while using the command "fetch." As your dog goes to retrieve the toy, praise them enthusiastically and reward them with a treat.

Repeat this process consistently, gradually increasing the distance you throw the toy. If your dog gets distracted or loses interest, gently redirect them towards the toy and encourage them to bring it back to you.

3. Retrieving with Style: The Path to Perfect Recall



Retrieving takes fetching to the next level, requiring your dog to bring the object they've fetched directly to you. To teach this command, begin with the fetch exercise. Once your dog has retrieved the toy, hold your hand out in front of them and say "give" or "drop it." If they drop the toy into your hand, reward them with praise and a treat.

As your dog masters retrieving the toy, practice in different environments and with various objects to enhance their versatility.

4. Finding the Hidden Treasures: Unleashing Your Dog's Inner Detective



Teaching your dog to find hidden objects is not only a fun and interactive game but also a valuable skill that can be useful in everyday life. Start by hiding a treat under a blanket or in a box. Encourage your dog to use their nose to locate the scent and guide them verbally with cues like "find it" or "where's the treat?"

Once your dog successfully finds the treat, reward them lavishly. Gradually increase the difficulty of the hiding places to challenge your dog's abilities.

5. Bringing it All Together: The Grand Finale



Bringing objects together combines all the skills we've covered so far. It requires your dog to catch an object, fetch it, retrieve it, find it, and finally bring it back to you. To teach this command, start with the fetch and retrieve exercises. Once your dog has mastered these, introduce the bring command by saying "bring it" or "fetch it" while holding your hand out in a receiving position.

Reward your dog profusely when they successfully bring the object to you. Practice consistently in different locations and with various objects to ensure your dog's reliability in executing this command.

: Your Dog's Superpower Unleashed

Through patience, dedication, and positive reinforcement, you can transform your brilliant family dog into a skilled canine companion who can catch, fetch, retrieve, find, and bring things with ease and precision. These commands not only provide mental and physical stimulation but also strengthen the unbreakable bond between you and your furry friend. Embrace the journey of training, enjoy the special moments along the way, and marvel at the incredible potential of your beloved dog.

Remember, every dog is unique, and the time it takes to master these commands will vary. Stay positive, provide ample praise and treats, and make the training sessions fun and interactive for both you and your dog. With consistency and a dash of love, your dog will blossom into an exceptional canine performer, ready to impress you and your family with their amazing abilities.



Fetch It!: Teach your Brilliant Family Dog to catch, fetch, retrieve, find, and bring things back!

by Beverley Courtney

★★★★ 4.3 out of 5

Language : English

File size : 3673 KB

Text-to-Speech : Enabled


Screen Reader : Supported

Enhanced typesetting: Enabled

Print length : 104 pages


Lending : Enabled





Practical Manual for Medical Students: The Ultimate Guide to Clinical Proficiency and Patient Care

The medical field is constantly evolving, demanding healthcare professionals to possess not only theoretical knowledge but also a high...



Fully Updated and Revised: A Comprehensive Guide to the Newest and Most Exciting Changes in the Field

Welcome to our comprehensive guide to the latest updates and revisions across various fields. In today's rapidly evolving world, it's essential to stay...